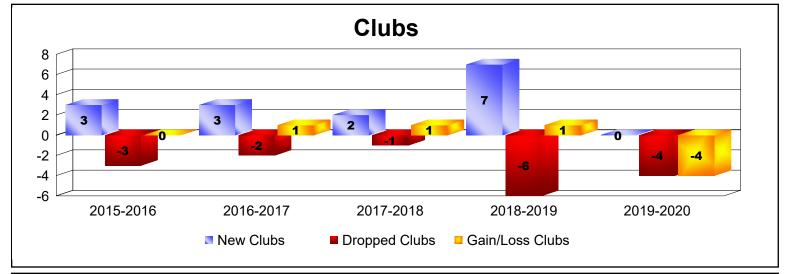
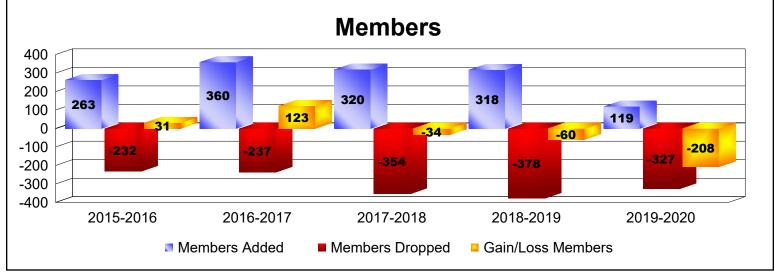
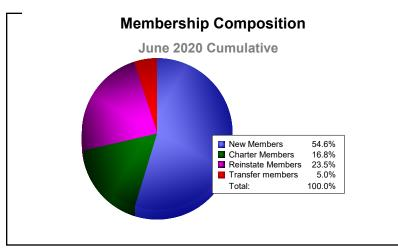
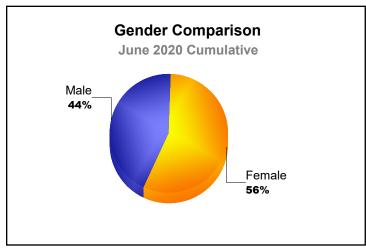
District B 8 As of June 2020 Cumulative

Year	New Clubs	Dropped Clubs	Gain/ Loss Clubs	New Members	Charter Members	Reinstate Members	Transfer Members	Total Member Added	Total Members Dropped	Gain/ Loss Members
2015-2016	3	-3	0	126	107	28	2	263	-232	31
2016-2017	3	-2	1	277	76	6	1	360	-237	123
2017-2018	2	-1	1	181	79	44	16	320	-354	-34
2018-2019	7	-6	1	147	156	14	1	318	-378	-60
2019-2020	0	-4	-4	65	20	28	6	119	-327	-208
Average	3	-3	0	159	88	24	5	276	-306	-30









MBR0065 Page 1 of 1 7/7/2020 3:47:33AM